

Massachusetts Buyer's Rights Disclosures

A copy of this disclosure must be provided to prospective students who are Massachusetts residents at least 72 hours prior to signing an enrollment agreement.

The Massachusetts Attorney General requires the following information be disclosed to all Massachusetts residents intending to enroll in private sector colleges and universities. The definitions and performance calculation methodologies used in this disclosure are dictated by the Attorney General and may differ from those commonly used by the U. S. Department of Education, our accreditor(s) and other state agencies. Consequently, the information presented here may differ from information displayed in other disclosures.

Program Costs

The following cost information is used to determine financial aid eligibility and may not represent actual out of pocket costs. For instance, the Estimated Room & Board Expense represents a federally required cost of attendance component used in determining financial aid eligibility. Commuting students often incur no additional housing costs with their enrollment.

<u>Undergraduate Programs</u>	Tuition & Fees ¹	Average Estimated Textbooks and Materials	Estimated Room & Board Expense ²	Total Cost ³	<u>Total</u> <u>Payable to</u> <u>DeVry⁴</u>
Accounting, Certificate	\$13,526	\$400	\$16,716	\$30,642	\$13,926
Accounting (Bachelor)	\$65,150	\$1,600	\$66,864	\$133,614	\$66,750
Business (Associate)	\$33,304	\$800	\$33,432	\$67,536	\$34,104
Business Administration (Bachelor)	\$67,206	\$1,600	\$66,864	\$135,670	\$68,806
Business Essentials, Certificate	\$14,040	\$400	\$16,716	\$31,156	\$14,440
Cloud Computing, Certificate	\$22,130	\$1,050	\$33,432	\$56,612	\$23,180
Computer Information Systems (Bachelor)	\$67,206	\$2,800	\$66,864	\$136,870	\$70,006
Cyber Security, Certificate	\$22,510	\$1,400	\$29,253	\$53,163	\$23,910
Cybersecurity and Networking (Associate)	\$34,198	\$1,750	\$33,432	\$69,000	\$35,948
Cybersecurity and Networking (Bachelor)	\$67,206	\$2,800	\$66,864	\$136,870	\$70,006
Data Mining & Analytics, Certificate	\$24,052	\$800	\$33,432	\$58,284	\$24,852
Engineering Technology, Certificate	\$21,616	\$600	\$25,074	\$47,290	\$22,216
Engineering Technology (Associate)	\$34,846	\$1,400	\$33,432	\$69,678	\$36,246
Engineering Technology (Bachelor)	\$68,234	\$2,800	\$66,864	\$137,898	\$71,034
Healthcare Administration (Bachelor)	\$65,284	\$1,400	\$71,043	\$137,727	\$66,684
Health Information Technology (Associate)	\$31,762	\$1,400	\$8,358	\$66,594	\$33,162
Information Technology Essentials, Certificate	\$13,202	\$875	\$20,895	\$34,972	\$14,077
Information Technology and Networking (Associate)	\$33,170	\$1,750	\$33,432	\$68,352	\$34,920
Information Technology and Networking (Bachelor)	\$65,150	\$2,800	\$66,864	\$134,814	\$67,950
Internet of Things, Certificate	\$22,130	\$1,050	\$33,432	\$56,612	\$23,180
Business Management (Bachelor)	\$66,178	\$2,800	\$66,864	\$135,842	\$68,978
Medical Billing & Coding, Certificate	\$15,772	\$875	\$25,074	\$41,721	\$16,647
Medical Billing & Coding Certificate, HIC Specialization	\$20,778	\$1,225	\$25,074	\$47,077	\$22,003

1 – School Copy 2 – Student Copy Page 1 of 6 11/18/2024

N. ()	* 40.000	40==	405.054	200 151	* 4 4 * * * *
Networking Essentials, Certificate	\$13,202	\$875	\$25,074	\$39,151	\$14,077
Programming Essentials, Certificate	\$12,688	\$500	\$16,716	\$29,904	\$13,188
Software Design & Solutions, Certificate	\$23,538	\$800	\$33,432	\$57,770	\$24,338
Project Management, Certificate	\$13,328	\$500	\$25,074	\$38,902	\$18,328
Software Development (Bachelor)	\$65,150	\$2,800	\$66,864	\$134,814	\$67,950
Technical Management (Bachelor)	\$66,178	\$1,600	\$66,864	\$134,642	\$67,778
Web and Mobile Application Development, Certificate	\$24,052	\$800	\$33,432	\$58,284	\$24,852
Website Design, Certificate	\$20,074	\$420	\$25,074	\$45,568	\$20,494
Website Development, Certificate	\$21,102	\$420	\$25,074	\$46,596	\$21,522

¹At current tuition rates, includes application, course resource fee, student service charge and \$400 one time per enrollment Learning Management System Access fee.


⁴ Includes tuition & fees and average estimated textbook and materials expense.

Graduate Programs	Tuition & Fees ¹	Average Estimated Textbooks and Materials Expense	Estimated Room & Board ²	Total Cost ³	Total Payable to DeVry
Graduate Certificate - Accounting	\$14,758	\$240	\$25,074	\$40,072	\$14,998
Graduate Certificate - Accounting Certification Preparation - CMA Exam Preparation	\$14,758	\$240	\$25,074	\$40,072	\$14,998
Graduate Certificate - Accounting Certification Preparation - CPA Exam Preparation	\$14,818	\$280	\$25,074	\$40,172	\$15,08
Graduate Certificate - Al & Business Analytics	\$14,758	\$240	\$25,074	\$40,072	\$14,998
Graduate Certificate - Cybersecurity and Information Assurance	\$14,758	\$240	\$25,074	\$40,072	\$14,998
Graduate Certificate - Entrepreneurship	\$14,758	\$240	\$25,074	\$40,072	\$14,998
Graduate Certificate - Global Supply Chain Management	\$14,758	\$240	\$25,074	\$40,072	\$14,998
Graduate Certificate - Health Services Management	\$14,758	\$240	\$25,074	\$40,072	\$14,998
Graduate Certificate - Human Resource Management	\$14,758	\$240	\$25,074	\$40,072	\$14,998
Graduate Certificate - Leadership	\$9,982	\$160	\$16,716	\$26,858	\$10,142

1 – School Copy 2 – Student Copy Page 2 of 6 11/18/2024

² Estimated Room & Board: Based on DeVry's Cost of Attendance for the 2023-2024 year; the room and board figures were calculated using 2023 data from the Bureau of Labor Statistics. Room is estimated to be \$6,460 per semester; board is estimated to be \$1,898 per semester. The number of semesters is detailed in the Program Completion Time section of each program in the DeVry and Keller Academic Catalogs. On DeVry's Cost of Attendance, Room & Board is equivalent to Housing and Food respectively. Visit https://www.devry.edu/tuition-financial-aid/tuition-and-expenses.html for more information.

³Includes tuition & fees, average estimated textbook and materials expense, and estimated room & board expense.



Graduate Certificate - Project Management	\$14,758	\$240	\$25,074	\$40,072	\$14,998
Master of Accounting & Financial Management - Certified Public Accountant Exam Preparation	\$31,534	\$560	\$58,506	\$90,600	\$32,094
Master of Accounting & Financial Management - Finance Emphasis	\$31,474	\$520	\$58,506	\$90,500	\$31,994
Master of Accounting & Financial Management – Certified Management Accountant Exam Preparation	\$31,474	\$520	\$58,506	\$90,500	\$31,994
Master of Accounting & Financial Management – General Accounting	\$31,474	\$520	\$58,506	\$90,500	\$31,994
Master of Business Administration-Graduate Certificate or Concentration	\$38,638	\$640	\$66,864	\$106,142	\$39,278
Master of Business Administration-No Concentration	\$31,474	\$520	\$58,506	\$90,500	\$31,994
Master of Business Administration-Project Management	\$41,026	\$680	\$75,222	\$116,928	\$41,706
Master of Human Resource Management	\$31,474	\$520	\$58,506	\$90,500	\$31,994
Master of Information Systems Management	\$36,250	\$600	\$66,864	\$103,714	\$36,850
Master of Information Technology Management	\$31,474	\$520	\$58,506	\$90,500	\$31,994
Master of Network & Communications Management	\$36,250	\$600	\$66,864	\$103,714	\$36,850
Master of Project Management	\$31,474	\$520	\$58,506	\$90,500	\$31,994
Master of Public Administration	\$31,474	\$520	\$58,506	\$90,500	\$31,994
Master of Science in Accounting	\$24,310	\$400	\$41,790	\$66,200	\$24,710
Master of Science in Accounting-Certified Management Accountant Exam Preparation	\$24,310	\$400	\$41,790	\$66,500	\$24,710
Master of Science in Accounting-Certified Public Accountant Exam Preparation	\$24,370	\$400	\$41,790	\$66,600	\$24,810

¹ At current tuition rates, includes application fee and \$400 one time per enrollment Learning Management System Access fee. Does not include estimated room & board expense.

1 – School Copy 2 – Student Copy Page 3 of 6 11/18/2024

²Estimated Room & Board: Based on DeVry's Cost of Attendance for the 2023-2024 year; the room and board figures were calculated using 2023 data from the Bureau of Labor Statistics. Room is estimated to be \$6,460 per semester; board is estimated to be \$1,898 per semester. The number of semesters is detailed in the Program Completion Time section of each program in the Keller Graduate School of Management Academic Catalog. On DeVry's Cost of Attendance, Room & Board is equivalent to Housing and Food respectively. Visit https://www.devry.edu/tuition-financial-aid/tuition-and-expenses.html for more information.




³Includes tuition & fees, average estimated textbook and materials expense, and estimated room & board expense.

Graduation Rate and Median Completion Time

The following chart reflects the percentage of students who were Massachusetts residents and graduated from a DeVry University program during 2022 and 2023. Graduation rates are impacted by the average length of time students are enrolled, transferred credit hours and enrollment intensity and, therefore, may not be suitable for comparing to other institutions. The graduation rates listed below do not factor in whether the student has been enrolled long enough to complete the program. When shown, n/a indicates that either the program had no enrollments or is too new.

Program Name	Graduation Rate for Massachusetts Residents	Median Months to Completion for Massachusetts Residents
Certificate, Accounting	0%	N/A
Certificate, Business Essentials	13%	15
Certificate, Cloud Computing	N/A	N/A
Certificate, Cyber Security	38%	12
Certificate, Data Mining & Analytics	N/A	N/A
Certificate, Engineering Technology	5%	17
Certificate, Information Technology Essentials	38%	20
Certificate, Internet of Things	N/A	N/A
Certificate, Medical Billing and Coding	42%	12
Certificate, Medical Billing and Coding, HIC	65%	16
Certificate, Networking Essentials	20%	13
Certificate, Programming Essentials	47%	14
Certificate, Project Management	N/A	N/A
Certificate, Software Design and Solutions	0%	N/A
Certificate, Web and Mobile Application Development	0%	N/A
Certificate, Website Design	0%	N/A
Certificate, Website Development	0%	N/A
Associate, Business	56%	29
Associate, Cyber Security and Networking	0%	N/A
Associate, Engineering Technology	0%	N/A
Associate, Health Information Technology	100%	35
Associate, Information Technology & Networking	11%	18
Associate, Network Systems Administration	0%	N/A
Bachelor, Accounting	0%	N/A
Bachelor, Business Administration	7%	96
Bachelor, Computer Information Systems	0%	N/A
Bachelor, Engineering Technology	0%	N/A
Bachelor, Healthcare Administration	0%	N/A
Bachelor, Information Technology & Networking	10%	30
Bachelor, Business Management	0%	N/A
Bachelor, Network & Communications Management	100%	152
Bachelor, Software Development	33%	86
Bachelor, Technical Management	23%	28

1 – School Copy 2 – Student Copy Page 4 of 6 11/18/2024



Graduate Certificate, Accounting	N/A	16
Graduate Certificate, AI & Business Analytics	N/A	N/A
Graduate Certificate, Big Data & Analytics	33%	26
Graduate Certificate, Cybersecurity & Information Assurance	N/A	N/A
Graduate Certificate, Entrepreneurship	N/A	27
Graduate Certificate, Global Supply Chain Management	N/A	22
Graduate Certificate, Health Services Management	N/A	N/A
Graduate Certificate, Human Resource Management	50%	8
Graduate Certificate, Information Security	N/A	N/A
Graduate Certificate, Leadership	N/A	N/A
Graduate Certificate, Project Management	50%	12
Master, Accounting	50%	16
Master, Accounting and Financial Management	50%	30
Master, Business Administration	67%	27
Master, Human Resource Management	N/A	N/A
Master, Information Systems Management	N/A	N/A
Master, Information Technology Management	0%	N/A
Master, Network & Communications Management	N/A	N/A
Master, Project Management	0%	N/A
Master, Public Administration	100%	26

Placement Rates and Employment Statistics

Massachusetts law requires schools to disclose graduate placement rates and employment statistics. DeVry University's institutional accreditor, The Higher Learning Commission, does not require the University to track, report or verify placement rates. DeVry University collects graduate employment information but does not verify employment therefore for the purpose of this disclosure, DeVry discloses a graduate placement rate of 0% for all programs. DeVry University provides career and employment-seeking advising and assistance. The use of the term "Placement" here does not imply that DeVry University places students with employers at the conclusion of their studies.

Your Loan Debt

Students are obligated to repay student loans borrowed to pay for this program, including interest. If you fail to complete or drop out of the program, you are still obligated to repay any portion of the student loan utilized to date. Failure to repay student loans can affect your credit, future earnings and student loan eligibility.


Loan Nonpayment Statistics

Massachusetts requires institutions to disclose a loan nonpayment percentage. The Massachusetts rate includes those students that were not required to make payments because they continued their studies, were active duty in the U. S. military, where physically disabled or qualified for deferral or forbearance under other terms as established by the U. S. Department of Education. In addition, the nonpayment percentage reflects the novel flexibilities applied to borrower accounts as initially prescribed in the CARES Act and subsequently extended by executive actions through August 31, 2023. As a result, payments are paused, collections are stopped, and interest is waived on all Department of Education-held student loans. Based on this flexibility a large percentage of borrowers are now in forbearance status under the special CARES Act forbearance which impacts the nonpayment percentage. The official 3-year federal cohort default rate for all institutions in 2020 was 0%. For DeVry University, the 3-year federal cohort default rate in 2020 was 0%.

Document Requests

To obtain student records such as billing statements, diplomas, enrollment agreements, registration documents and transcripts, please contact your student support advisor at 877.496.9050. You may also submit your request by one of the following methods:

1 – School Copy 2 – Student Copy Page 5 of 6 11/18/2024



Email: documentrequest@devry.edu

Fax: 630.689.4003 (Attn: Document Request)

Mail: DeVry University

Attn: Document Request

4225 Naperville Road, Suite 400

Lisle, IL 60532

My signature below certifies that I have read and understand the information contained in this document and that I have received an exact copy.

Student Name (Print first and last name)

Student Signature

Date

FOR APPLICANTS WHO ARE MINORS

If the prospective student has not reached the age of majority, the parent or legal guardian must sign and date this disclosure. The undersigned hereby acknowledges that he or she has read and understands the information contained in this document and has received an exact copy.

Name of Parent or Legal Guardian (Print first and last name)

Parent or Legal Guardian Signature

Date

DeVry Admission Representative Signature

Date

1 – School Copy 2 – Student Copy Page 6 of 6 11/18/2024